Music Ed Barrier

As part of the Bachelor of Music Degree in Music Education all students should possess and be able to demonstrate skills in sight-reading, sight-singing, playing simple piano accompaniment, and perform at a proficient level on their primary instrument. As such, students are required to take and pass the Music Ed Barrier. Students are allotted <u>TWO attempts</u>. * In order to *pass*, all parts of the Barrier must be passed. The Barrier will be given every semester.

Preparing for the Barrier

- Sight-sing 1 part of a Bach Chorale or similar type piece.
- Sight-read and play on the piano a 4-part Bach Chorale or similar type piece.
- Improvise a piano accompaniment and sing a folk melody at the same time. You will be given a melody & may <u>not</u> write in any chords. (**Folk Melodies/ Children's songs will be selected for this portion)

**To allow adequate time to prepare, folk Melodies will be sent to the student 1 week before the Barrier.

-Sight-read on your primary instrument 1 part from a Bach Chorale or similar piece.

- Primary instrument- Play an excerpt (not to exceed 3 minutes) from studio repertoire that is prepared ahead of time.

The Following Pages contain examples of what may appear in the Barrier as well as the Evaluation Form used to Assess each student.

Music Education Barrier

Student Name ______
Date _____

Student ID# _____Attempt _____

PASS

FAIL

Task	Pass	Fail
Sight-Singing		
Sight-Read on the Piano		
Improvise an Accompaniment		
on the Piano		
Sight-Read on Primary		
Instrument		
Perform Excerpt on Primary		
Instrument		

(Music Ed Faculty)

Date


(Music Ed Faculty)

Date

Example of Sight Sing



BWV 414



Previous: BWV 413 Next: BWV 415

Original source: Chorale, Uns ist ein Kindlein heut geborn, BWV 414 Chorale Text: Uns ist ein Kindlein heut geborn*, Anon. 1579 Tune: Danket dem Herrn, heut und allzeit, Leipzig 1589 (Zahn 439) First Performance: Unknown Appearance in Early Collections (Key): Riemenschneider 148; Breitkopf 148; Birnstiel 152; AmB 4611 p.134; Penzel 130 Other Harmonizations: BWV 253* (see note below)

Notes

This chorale survives without text. The text that appears here is the one provided by editors of the Bach Gesellschaft Ausgabe (BGA).

bach-chorales.com by Luke Dahn. Copyright 2018.

Example of Sight Singing #2 bach-chorales.com home to the charales resources & databases anticles & research about be com

BWV 159.5



Previous: BWV 158.4 Next: BWV 161.6

Original source: Cantata, Sehet! wir gehn hinauf gen Jerusalem, BWV 159 (bach-digital page) Chorale Text: Jesu Leiden, Pein und Tod (verse 33), by Paul Stockmann (1633) Tune: Jesu Kreuz, Leiden und Pein, by Melchior Vulpius (1609) (Zahn 6288b) First Performance: 27 February 1729?, Quinquagesima Appearance in Early Collections (Key): Riemenschneider 61; Breitkopf 59; Birnstiel 63; Dietel 52; AmB 461 p.141 & p.265; Levy-Mendelssohn 15; Fasch p.50 Other Harmonizations: BWVs 245 14, 245 28

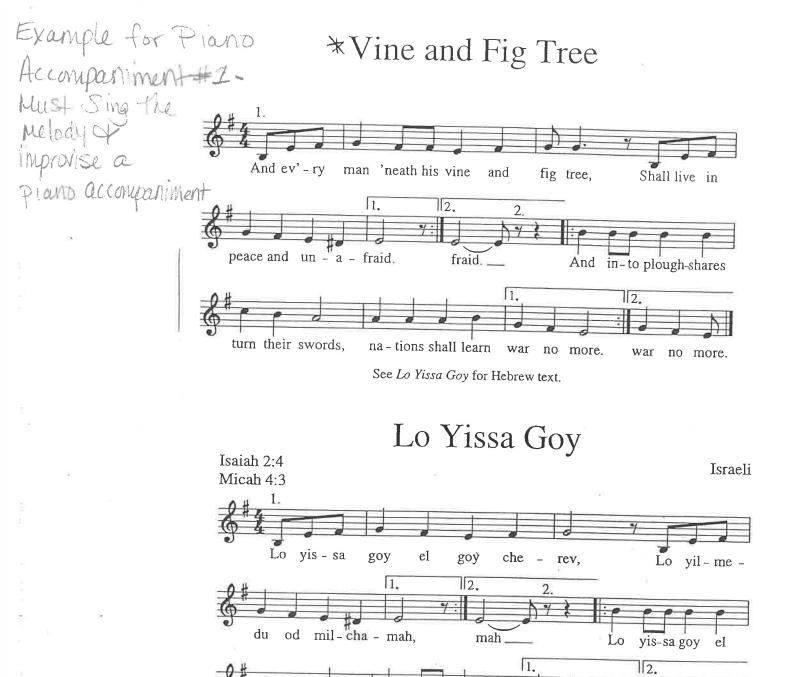
Instrumentation: Colla parte - S: violin 1, oboe. A: violin 2. T: viola. B: continuo.

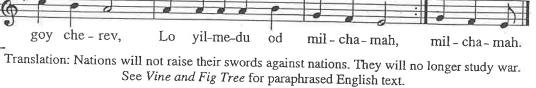
Original manuscripts

Score: no autograph survives; D-B Mus. ms. Bach P 1048 (c.1770 copy; copyists: C.F. Penzel, F. Hauser) Parts: no autograph survives; D-B Mus. ms. Bach St 633 (c.1770 copy; copyists: C.F. Penzel, unknown scribe) (Provenance details at www.bach-cantatas.com)

bach-chorales.com by Luke Dahn. Copyright 2019.



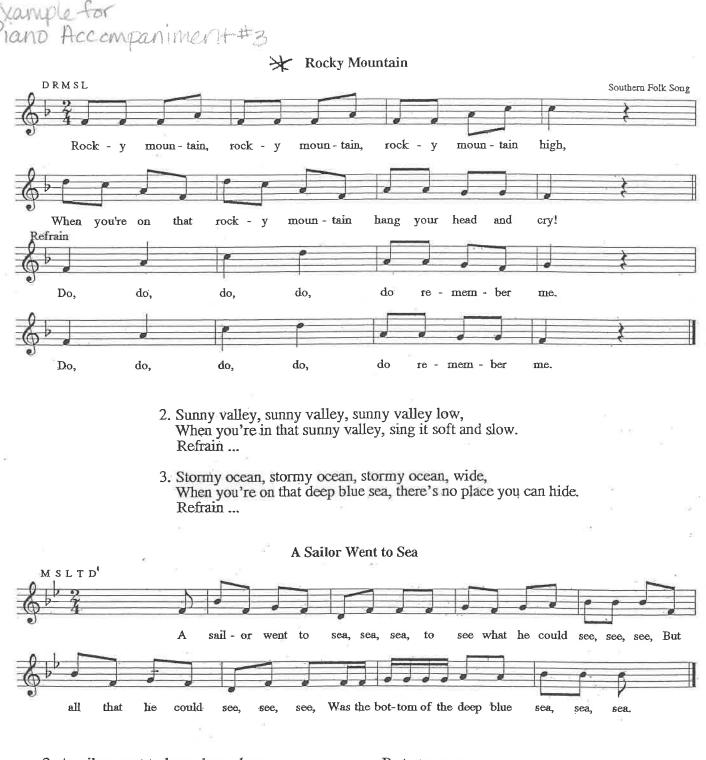




Example for Piano Accompaniment # 2 BARGES CSP: F# Ontario ۱., Out of my win-dow, looking in the night, I can see the bar-ges, flick-er-ing light. Sil-ent-ly flows the water to the sea, and the bar-ges too flow sil- ent- ly. Refrain Bar-ges, I would like to go with you, I would like to sail the 0-cean blue. Bar-ges, have you treasures in your hold? Do you fight with pir-ates brave and boid? 2. Out of my window looking in the night, I can see the barges flickering light.

Starbbard showing green and port is showing red I can see the barges straight ahead - Refrain

61.



- 2. A sailor went to knee, knee, knee...
- 3. A sailor went to chop, chop, chop...
- 4. A sailor went to sea, knee, chop...

Partner game: Face partner and on each 8th note do the following clapping pattern:

- 1. clap both hands of partner
- 2. clap own hands
- 3. clap right hands
- 4. clap own hands
- 5. clap left hands
- 6. for key words do actions; sea/sea ...give salute on forehead knee ... touch knee with hand chop... make chopping motion on elbow

Example¹⁰ Percussion Sight Reading (Snare)



